

Shenzhen Kinghelm Electronics Co., Ltd.

Model:KH-MPL11-12G6TJW6

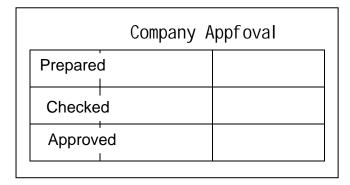
Product Name:12-core Power Connector

Configuration: 4-core module power connector plug X1

4-core module power connector socket $\begin{array}{c} X1 \\ \hline & X2 \end{array}$

X2

Screw Edition: 1. 0



Customer Approval		
QC		
Engineering		
Development _Department		



12-core module power connector plug

Features

- The charging module interface and AC input interface (plugs) are designed and developed with reference to the standard of electric vehicle charging equipment set by State Grid Corporation of China.
- Working current: 75A (φ 5.0, power terminal); 3A(φ 0.8, signal terminal)
- Working voltage: 1000V (AC, power terminal); 48V (DC, signal terminal)
- Contact resistance: \leq 1m Ω (φ 5.0, power terminal); \leq 12m Ω (φ 0.8, signal terminal)
- Insulation resistance: $\geq 3000 \text{m} \Omega$ (normal)
- Withstand voltage: 3000V (AC, power terminal); 1000V (AC, signal terminal); 3000V (AC, power terminal and signal terminal)
- ■Mechanical life: 500 times

Environmental Performance

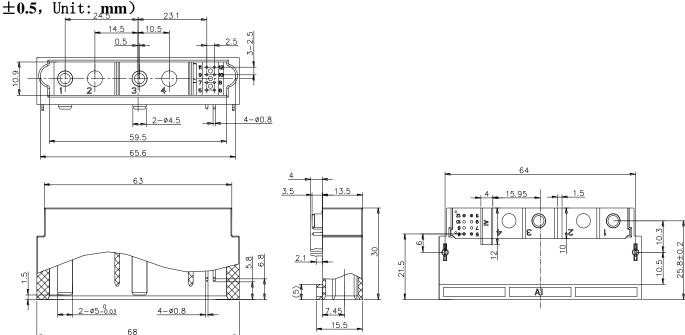
- Working temp: -55 °C $^{\sim}$ + 125 °C
- Relative humidity: 90% $^{\sim}$ 95% (40 ± 2 °C)
- Vibration: 10Hz \sim 500Hz, 98m/s², instant break \leq 1US
- Impact: 294m/s, instant break ≤ 1US
- Salt spray: neutral steay-state salt spray (5% NaCl) for 48h (contacts)

Materials and Surface Treatment

- Contact terminal: power terminal, high-cond uctivity copper; Silver -plating (3 ~ 4 µm); Signal terminal, brass; Gold -plating 1.0 µm
- Fixed bracket: Phosphor bronze, nickel-plating
- The materials and manufacturing process are ROHS-compliant.



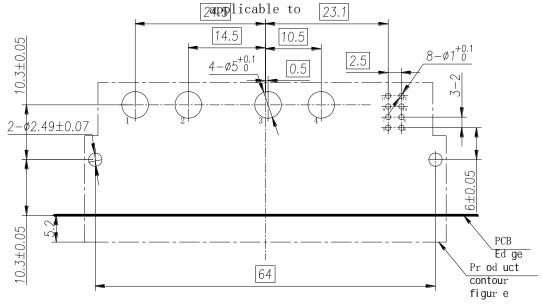
Appearance and installation Dimensions (unspecified tolerance shall be calculated as



Note: 1) the power pins shall be installed in holes 1 and 3, and the signal pins shall be installed in holes 5, 6, 11 and 12;

2) 5 $^{\sim}$ 6# signal holes are applicable to long pins and 11 $^{\sim}$ 12# signal holes are Recommended Dimensions:

(unspecified tolerance shall be calculated as \pm 0.05mm)





12-core module power connector socket

Features

■ The charging module interface an DC output interface (socket) are designed and develope with reference to the standard of electric vehicle charging equipment set by State Grid Corporation of China.

Technical Specifications

- Working current: 75A (ϕ 5.0, power terminal); 3A(ϕ 0.8, signal terminal)
- Working voltage: 1000V (AC, power terminal); 48V (DC, signal terminal)
- Contact resistance: $\leq 1 \text{m}\Omega$ (ϕ 5.0, power teminal); $\leq 12 \text{m}\Omega$ (ϕ 0.8, signal terminal)
- Insulation resistance: $\geq 3000 \text{m} \Omega \text{ (normal)}$
- Withstand voltage: 3000V (AC, power terminal); 1000V (AC, signal terminal); 3000V (AC, power terminal and signal terminal)
- ■Mechanical life: 500 times

Environmental Performance

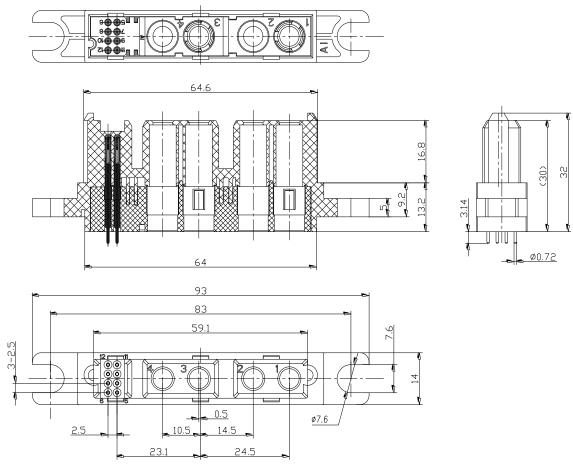
- Working temp: 55 °C ~ + 125 °C
- \blacksquare Relative humidity: 90% $^{\sim}$ 95% (40 \pm 2 $^{\circ}$ C)
- Vibration: 10Hz \sim 500Hz, 98m/s², instant break \leq 1US
- Impact: 294m/s, instant break ≤ 1US
- Salt spray: neutral steady-state salt sparay (5% NaCl) fo 48h (contacts)

Materials and Surface Treatment

- \blacksquare Contact terminal: signal terminal, tinbronze; Gold -plating 1.0 μ m
- Locating detent: beryllium copper
- The materials and manufacturing process are ROHS-compliant.




Appearance and installation Dimensions (unspecified tolerance shall be calculated as ± 0.5 , Unit: mm)



Note: the power jacks shall be installed in holes 1 and 3, and the signal jacks shall be fully installed and connected;

Recommended Dimensions: (unspecified tolerance shall be calculated as \pm 0.05mm)





φ5Jack

FEATURES

■ The charging module interface is designed and developed with reference to the standard of electric vehicle charging equipment set by State Grid Corporation of China.

Technical Specifications

■ Working current: 75 A;

■ Contact resistance: $\leq 1 \text{ m}\Omega$;

■ Mechanical life:500 times Environmental Performance

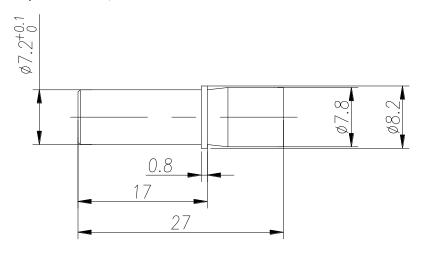
■ Working temp: - 55 °C + 125 °C

■ Salt spray: neutral steady-state salt spray (5% NaCl) for 48h

Materials and Surface Treatment

■ Contact terminal: back sheath made with high-cond uctivity copper, silver plating (3~4) µm; Crown spring made with beryllium copper, silve plating (3~4) µm;

Appearance and Dimensions (unspecified tolerance shall be calculated as ± 0.5 , unit: mm)



Adaptationrange of crimping wire: 6awg $^{\sim}$ 8awg (13.3mm) $^{2}\sim$ 8.367mm 2).



Mounting Scr ew

FEATURES

The charging module interface is designed and developed with reference to the stanndard of electric vehicle charging equipment set by State Grid Coorporation of China. The mounting screws can be used for floating installation of MPL04b-4 and MPL11-12 connectors.

Environmental Performance

■ Working temp: -55°C~+125°C

■ Salt spray: neutral steady-state salt spray (5% NaCl) for 12h

Materials and Surface Treatment

■ Mounting screw: quick-cutting iron, nickel plating

Appearance and Dimensions (unspecified tolerance shall be calculated as ± 0.5 , unit: mm)

